## **Local Market Update for January 2016**A Research Tool Provided by the Colorado Association of REALTORS®





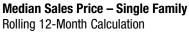
## Westminster

Single Family	January			Year to Date		
Key Metrics	2015	2016	Percent Change from Previous Year	Thru 01-2015	Thru 01-2016	Percent Change from Previous Year
Inventory of Active Listings	136	102	- 25.0%			
Under Contract	90	91	+ 1.1%	90	91	+ 1.1%
New Listings	93	94	+ 1.1%	93	94	+ 1.1%
Sold Listings	63	73	+ 15.9%	63	73	+ 15.9%
Days on Market Until Sale	25	22	- 12.0%	25	22	- 12.0%
Median Sales Price*	\$278,000	\$297,000	+ 6.8%	\$278,000	\$297,000	+ 6.8%
Average Sales Price*	\$318,388	\$340,431	+ 6.9%	\$318,388	\$340,431	+ 6.9%
Percent of List Price Received*	99.9%	100.1%	+ 0.2%	99.9%	100.1%	+ 0.2%

<sup>\*</sup> Does not account for seller concessions and/or down payment assistance. | Activity for one month can sometimes look extreme due to small sample size.

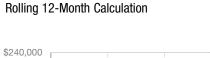
Townhouse-Condo	January			Year to Date		
Key Metrics	2015	2016	Percent Change from Previous Year	Thru 01-2015	Thru 01-2016	Percent Change from Previous Year
Inventory of Active Listings	19	20	+ 5.3%			
Under Contract	39	28	- 28.2%	39	28	- 28.2%
New Listings	35	34	- 2.9%	35	34	- 2.9%
Sold Listings	38	28	- 26.3%	38	28	- 26.3%
Days on Market Until Sale	28	15	- 46.4%	28	15	- 46.4%
Median Sales Price*	\$173,750	\$177,000	+ 1.9%	\$173,750	\$177,000	+ 1.9%
Average Sales Price*	\$186,407	\$185,127	- 0.7%	\$186,407	\$185,127	- 0.7%
Percent of List Price Received*	99.1%	100.4%	+ 1.3%	99.1%	100.4%	+ 1.3%

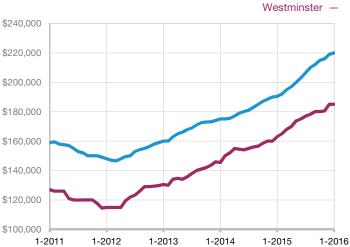
<sup>\*</sup> Does not account for seller concessions and/or down payment assistance. | Activity for one month can sometimes look extreme due to small sample size.





## Median Sales Price - Townhouse-Condo





Entire MLS -